## **Elections Survey Results**

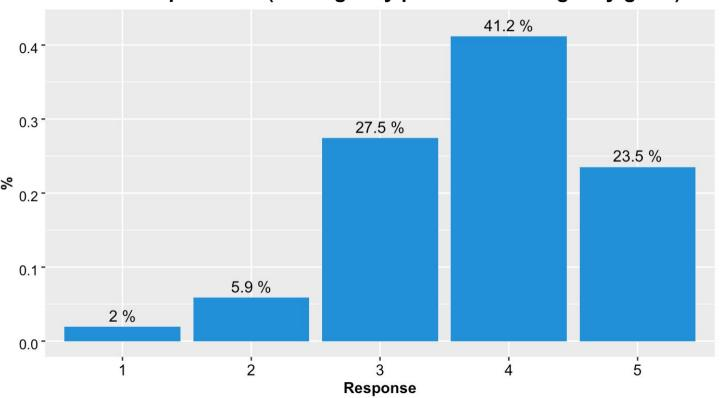
Student Voice Committee

Responses: 175

## **Q24**: On a scale from 1-5, how would you rate the integrity of the election process?

(1 being very poor and 5 being very good)

## On a scale of 1-5, how would you rate the integrity of the election process? (1 being very poor and 5 being very good)

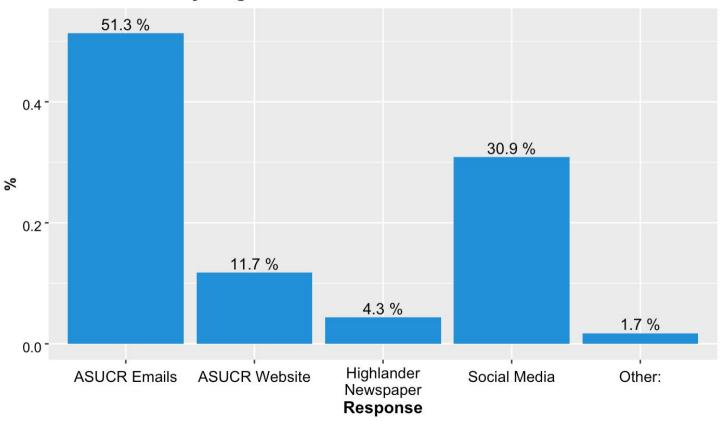


- The results obtained are statistically significant
  - o (p=0.00002452 for Chi-Square GOF)
- We expect the distribution of all UCR students' responses to look the same

- We expect between 80.2% and 97.4% of all UCR students to rate the integrity of the election process a 3 or above
  - 95% confidence

# Q20: Where do you get information about the ASUCR elections?

### Where do you get information about the ASUCR elections?

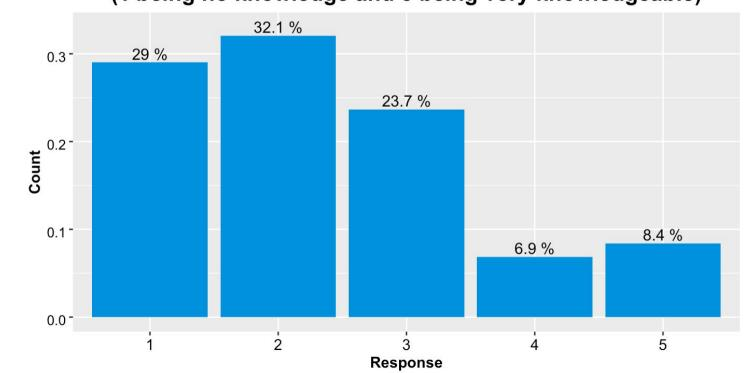


- The results obtained are statistically significant
- We expect the distribution of all UCR students' responses to look the same

- We expect between 44.6% and 57.9% of all UCR students get information about elections from ASUCR emails
  - o 95% confidence

Q13: On a scale from 1-5, how would you rate your knowledge of how the ASUCR election process works? (1 being no knowledge and 5 being very knowledgeable)

## On a scale of 1-5, how would you rate your knowledge of how the ASUCR election process works? (1 being no knowledge and 5 being very knowledgeable)



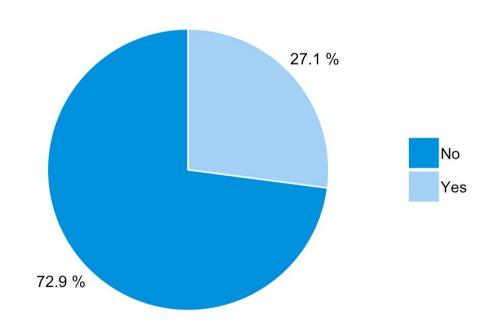
- The results obtained are statistically significant
  - o (p=0.0000000506 for Chi-Square GOF)
- We expect the distribution of all UCR students' responses to look the same

- We expect between 77.2% and 90.2% of all UCR students would rate their knowledge of the ASUCR election process as a 3 or below
  - o 95% confidence

elections take place?

Q16: Are you aware of when the ASUCR

### Are you aware of when the ASUCR elections take place?



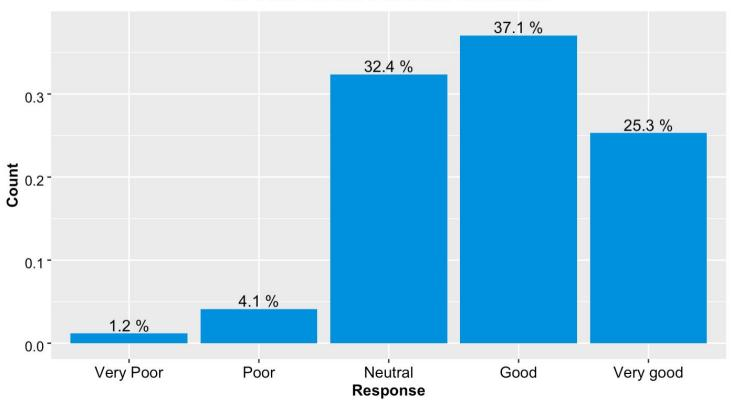
- The results obtained are statistically significant
  - o (p=0.000000003513 for z-test)
- We expect the distribution of all UCR students' responses to look the same

- We expect between 65.5% and 79.3% of all UCR students do not know when the ASUCR elections take place
  - o 95% confidence

**Q19**: How would you describe the quality of

the incentives to vote in the ASUCR election?

## How would you describe the quality of the incentives to vote in the ASUCR election?

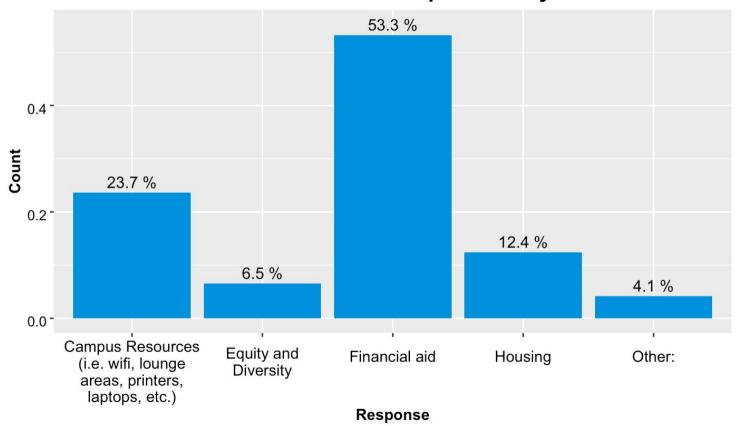


- The results obtained are statistically significant
  - (p=0.00000000000000022 for Chi-Square GOF)
- We expect the distribution of all UCR students' responses to look the same

- We expect between 54.5% and 69.5% of all UCR students would describe the quality of voting incentives as "Good" or "Very Good"
  - o 95% confidence

**Q22**: What issue is most important to you?

### What issue is most important to you?



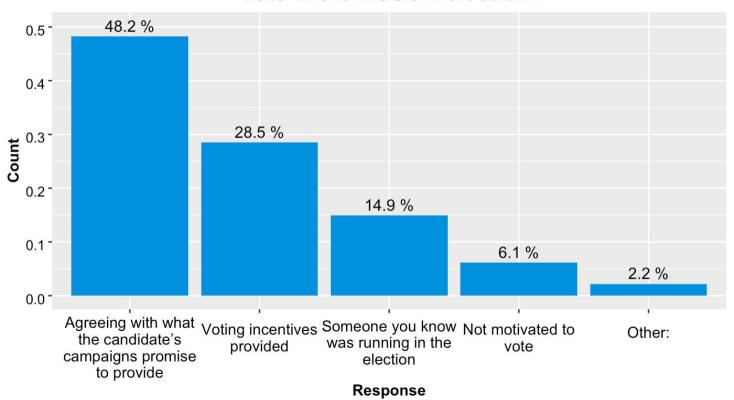
- The results obtained are statistically significant
  - o (p=0.00000000000000022 for Chi-Square GOF)
- We expect the distribution of all UCR students' responses to look the same

- We expect between 45.4% and 60.9% of all UCR students care most about Financial Aid issues
  - o 95% confidence

you to vote in the ASUCR election?

What most motivates you or would motivate

### What most motivates you or would motivate you to vote in the ASUCR election?



- The results obtained are statistically significant
  - (p=0.00000000000000022 for Chi-Square GOF)
- We expect the distribution of all UCR students' responses to look the same

- We expect between 41.6% and 54.9% of all UCR students are motivated to vote in the ASUCR election because they agree with the candidates' campaign promises
  - o 95% confidence