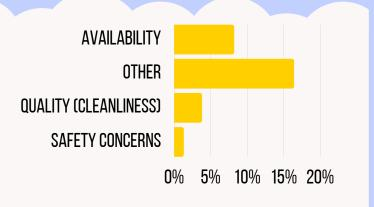


Quality of Student Housing Survey

Why did students chose not to live on campus?

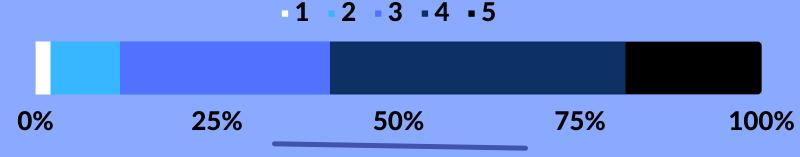








On a scale of 1-5 based on your experience(s) (1 = very bad, 5= very good)



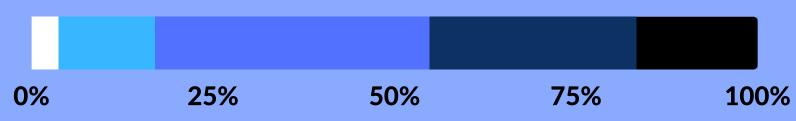




Concerns

On a scale of 1-5 based on your experience(s) with UCR Housing (1 = very bad, 5= very good)

1 2 3 4 5



50.7-61.4% of students want housing cost changes

HEALTH & SAFETY ISSUES BY HOUSING

Have students experienced safety and/or health issues in their housing (yes or no) in percentages

HOUSING		Yes	No				
Overall		20.3	79.7				
Bannock	burn Village	50	50				
Falkirk		16.7	83.3				
Glen Mor		20	80		- 12		
North Dis	strict	14.6	85.4		- 12		
The Plaza	1	80	20		_		
Stonehav	ven	31.8	68.2				
Aberdeer	n-Inverness	26.3	73.7			L,	
Dundee		20	80				
Lothian		13	87		•		
Pentland	Hills	16.1	83.9				

Where students responders are living/have most recently lived

*Used to obtain data for this survey

